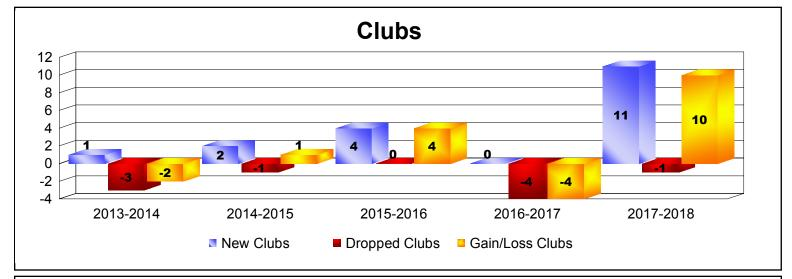
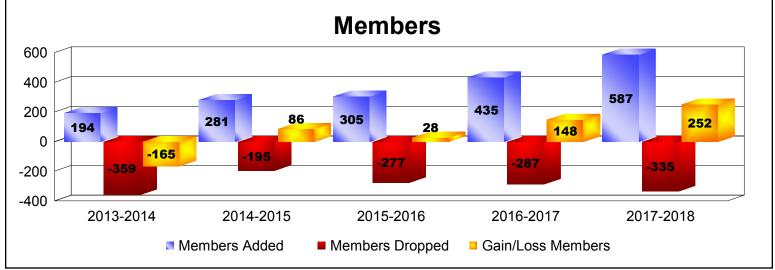
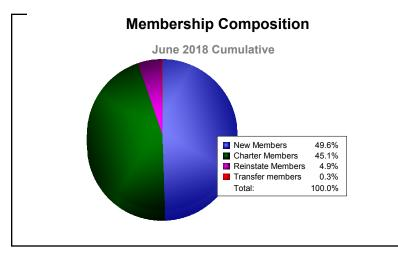
District 316 G

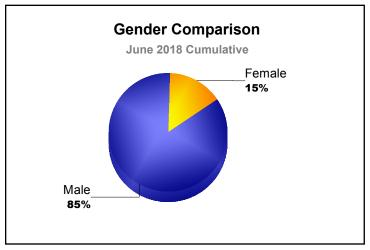
As of June 2018 Cumulative

Year	New Clubs	Dropped Clubs	Gain/ Loss Clubs	New Members	Charter Members	Reinstate Members	Transfer Members	Total Member Added	Total Members Dropped	Gain/ Loss Members
2013-2014	1	-3	-2	147	25	9	13	194	-359	-165
2014-2015	2	-1	1	225	51	2	3	281	-195	86
2015-2016	4	0	4	137	96	69	3	305	-277	28
2016-2017	0	-4	-4	404	0	11	20	435	-287	148
2017-2018	11	-1	10	291	265	29	2	587	-335	252
Average	4	-2	2	241	87	24	8	360	-291	70









MBR0065 Page 1 of 1 8/27/2018 9:24:51AM